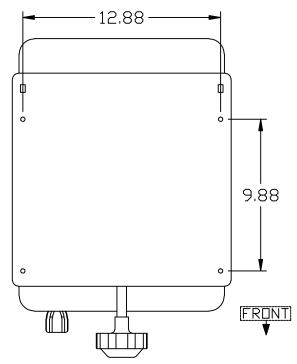
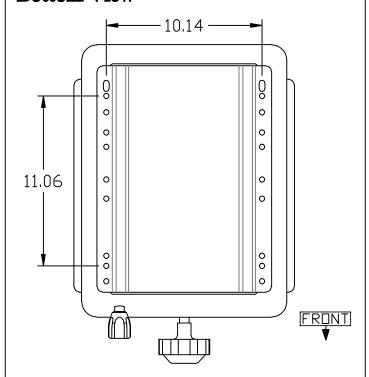
Deluxe Mechanical Suspension

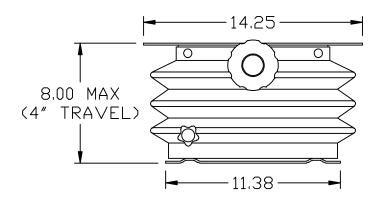
Top View



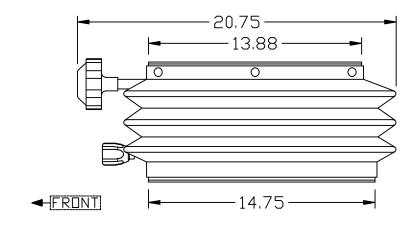
Bottom View



Front View



Side View





Operation Guide

Deluxe Mechanical Suspension

Weight Control

Turn knob to obtain desired firmness of suspension. Note: Weight must be applied to the suspension to turn mechanical knobs



Height Adjustment

Turn knob to raise or lower the height of the suspension.